

## **Description**

Low warp with excellent properties

Chemical abbreviation according to ISO 1043-1: LCP

Inherently flame retardant

UL-Listing V-0 in natural and black at 0.75mm thickness per UL 94 flame testing.

Relative-Temperature-Index (RTI) according to UL 746B: electricals 130°C, mechanicals 130°C.

UL = Underwriters Laboratories (Japan)

Physical properties	Value	Unit	Test Standard
Density	1670	kg/m³	ISO 1183
Mold shrinkage - parallel	0.1	%	ISO 294-4
Mold shrinkage - normal	0.5	%	ISO 294-4

Mechanical properties	Value	Unit	Test Standard
Tensile modulus (1mm/min)	13800	MPa	ISO 527-2/1A
Tensile stress at break (5mm/min)	130	MPa	ISO 527-2/1A
Tensile strain at break (5mm/min)	2.5	%	ISO 527-2/1A
Flexural modulus (23°C)	13500	MPa	ISO 178
Flexural strength (23°C)	180	MPa	ISO 178
Flexural strain @ break	2.5	%	ISO 178
Compressive stress @ 1% strain	82	MPa	ISO 604
Charpy impact strength @ 23°C	55	kJ/m²	ISO 179/1eU
Charpy notched impact strength @ 23°C	30.0	kJ/m²	ISO 179/1eA
Unnotched impact str (Izod) @ 23°C	60	kJ/m²	ISO 180/1U
Notched impact strength (Izod) @ 23°C	14.0	kJ/m²	ISO 180/1A
Compressive modulus	11000	MPa	ISO 604
Rockwell hardness	55	M-Scale	ISO 2039-2

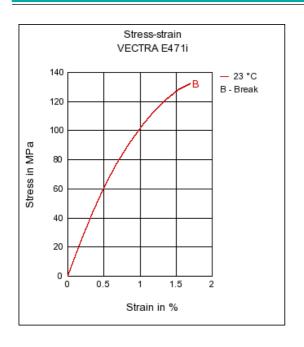
Thermal properties	Value	Unit	Test Standard
Melting temperature (10°C/min)	335	°C	ISO 11357-1,-2,-3
DTUL @ 1.8 MPa	265	°C	ISO 75-1/-2
DTUL @ 8.0 MPa	220	°C	ISO 75-1/-2
Vicat softening temperature B50 (50°C/h 50N)	200	°C	ISO 306
Coeff.of linear therm. expansion (parallel)	0.06	E-4/°C	ISO 11359-2
Coeff.of linear therm. expansion (normal)	0.18	E-4/°C	ISO 11359-2
Flammability at thickness h	V-0	class	UL94

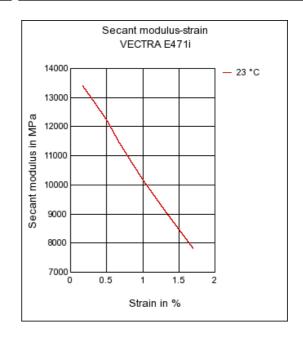
Electrical properties	Value	Unit	Test Standard
Relative permittivity - 1 MHz	3.8	-	IEC 60250
Dissipation factor - 1 MHz	310	E-4	IEC 60250
Volume resistivity	1E14	Ohm*m	IEC 60093
Surface resistivity	>1E15	Ohm	IEC 60093
Electric strength	53	kV/mm	IEC 60243-1



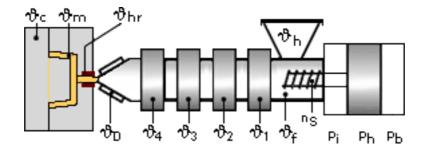
## Stress-strain

### Secant modulus-strain





## Typical injection moulding processing conditions



### Pre Drying:

## Necessary low maximum residual moisture content: 0.01%

VECTRA should in principle be predried. Because of the necessary low maximum residual moisture content the use of dry air dryers is recommended. The dew point should be =< -  $40^{\circ}$  C. The time between drying and processing should be as short as possible.

For subsequent storage of the material in the dryer until processed the temperature does not need to be lowered for grades A, B, C, D and V (<= 24 h).

Drying time: 4 - 6 h

Drying temperature: 150 - 170 °C



Temperature:											
	<sup>∜</sup> Manifold	<sup>ზ</sup> Mold	<sup>ϑ</sup> Melt	<sup>∜</sup> Nozzle	<sup>∜</sup> Zone4	<sup>∜</sup> Zone3	<sup>∜</sup> Zone2	<sup>19</sup> Zone1	<sup>∜</sup> Feed	<sup>∜</sup> Hopper	
min (°C)	335	80	335	335	330	325	320	315	60	20	
max (°C)	345	120	345	345	340	335	330	325	80	30	

#### Pressure:

	Inj press	Hold press	Back pressure	
min (bar)	500	500	0	
max (bar)	1500	1500	30	

## Speed:

#### Injection speed: very fast

#### Screw speed

Screw diameter (mm)	16	25	40	55	75	
Screw speed (RPM)	200	140	80	-	-	

## Special Info:

When using short metering strokes an accumulator is recommended to get short injection times

### **Injection Molding**

A three-zone screw evenly divided into feed, compression, and metering zones is preferred. A higher percentage of feed flights may be needed for smaller machines: 1/2 feed, 1/4 compression, 1/4 metering.

Vectra LCPs are shear thinning, their melt viscosity decreases quickly as shear rate increases. For parts that are difficult to fill, the molder can increase the injection velocity to improve melt flow.

## **Contact Information**

#### **Americas**

Ticona North American Headquarters Product Information Service 8040 Dixie Highway Florence, KY 41042

USA

Tel.: +1-800-833-4882
Tel.: +1-859-372-3244
email: prodinfo@ticona.com
Ticona on the web: www.ticona.com

Customer Service Tel.: +1-800-526-4960 Tel.: +1-859-372-3214 Fax: +1-859-372-3125

# Europe

Ticona GmbH Information Service

Tel.: +49 (0) 180-5842662 (Germany) +49 (0) 69-30516299 (Europe)

Fax: +49 (0) 180-2021202 (Germany & Europe)

email: infoservice@ticona.de Internet: www.ticona.com





#### **General Disclaimer**

NOTICE TO USERS: Values shown are based on testing of laboratory test specimens and represent data that fall within the standard range of properties for natural material. These values alone do not represent a sufficient basis for any part design and are not intended for use in establishing maximum, minimum, or ranges of values for specification purposes. Colorants or other additives may cause significant variations

Properties of molded parts can be influenced by a wide variety of factors including, but not limited to, material selection, additives, part design, processing conditions and environmental exposure. Any determination of the suitability of a particular material and part design for any use contemplated by the users and the manner of such use is the sole responsibility of the users, who must assure themselves that the

use contemplated by the users and the manner of such use is the sole responsibility of the users, who must assure themselves that the material as subsequently processed meets the needs of their particular product or use.

To the best of our knowledge, the information contained in this publication is accurate; however, we do not assume any liability whatsoever for the accuracy and completeness of such information. The information contained in this publication should not be construed as a promise or guarantee of specific properties of our products. It is the sole responsibility of the users to investigate whether any existing patents are infringed by the use of the materials mentioned in this publication.

Moreover, there is a need to reduce human exposure to many materials to the lowest practical limits in view of possible adverse effects. To the extent that any hazards may have been mentioned in this publication, we neither suggest nor guarantee that such hazards are the only ones that exist. We recommend that persons intending to rely on any recommendation or to use any equipment, processing technique or

ones that exist. We recommend that persons intending to rely on any recommendation or to use any equipment, processing technique or material mentioned in this publication should satisfy themselves that they can meet all applicable safety and health standards.

We strongly recommend that users seek and adhere to the manufacturer's current instructions for handling each material they use, and entrust the handling of such material to adequately trained personnel only. Please call the telephone numbers listed (+49 (0) 69 30516299 for Europe and +1 859-372-3244 for the Americas) for additional technical information. Call Customer Services for the appropriate Materials Safety Data Sheets (MSDS) before attempting to process our products.

The products mentioned herein are not intended for use in medical or dental implants.

© Copyright 2007, Ticona, all rights reserved. (Pub. 23-April 2014)

